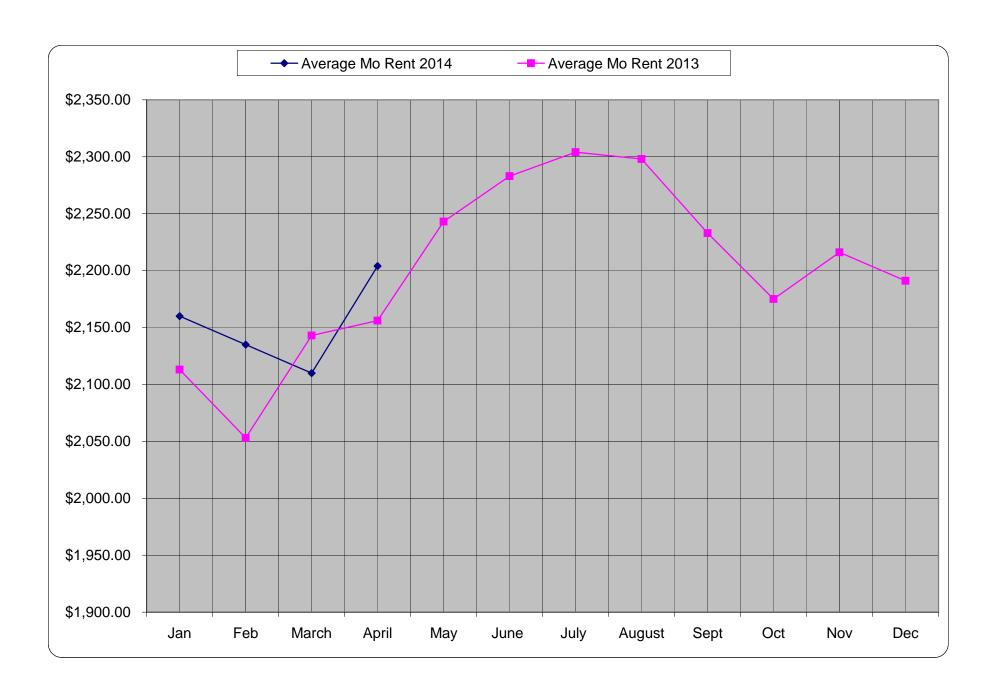
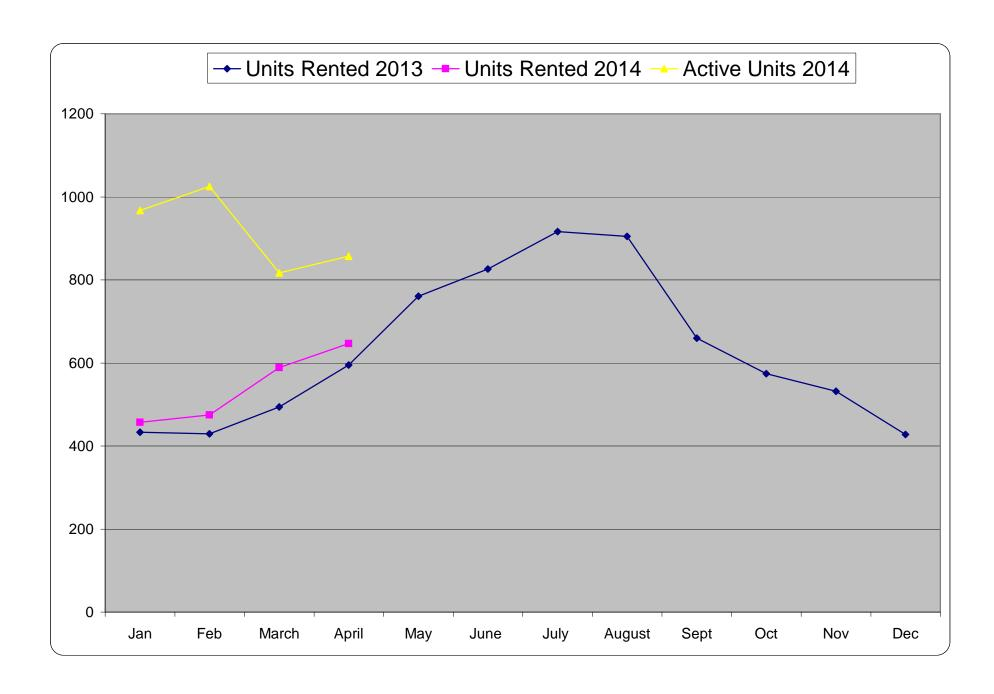
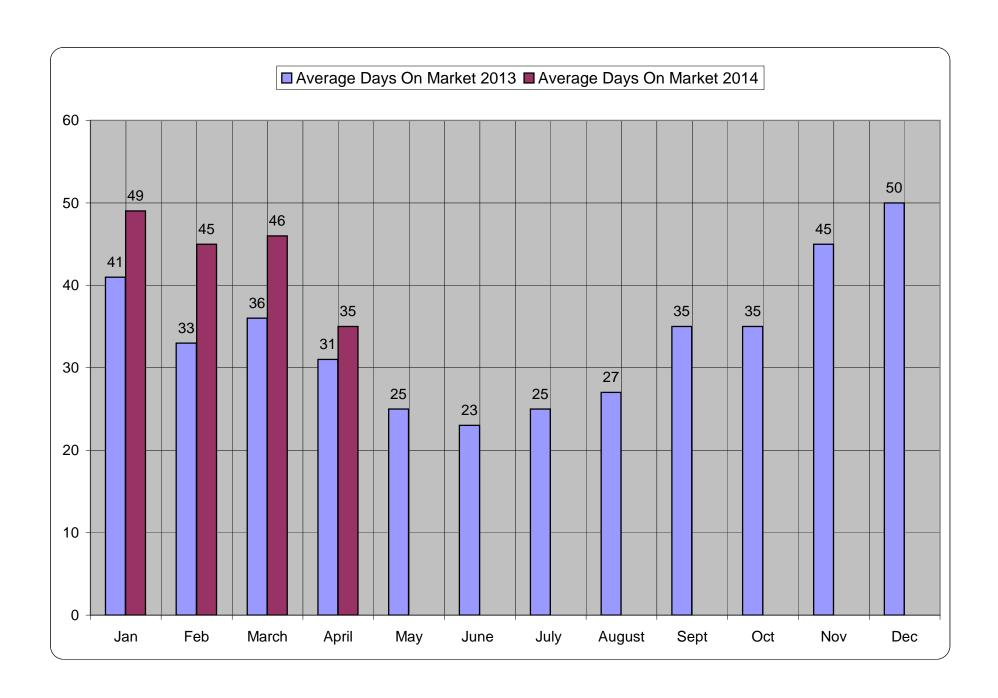
Feb March April May June July August Sept Oct Nov Dec

th	Jan	Feb	March	April	May	June	July	August	Sept	Oct	Nov	Dec	Average 2012	
age Monthly Rent	\$ 2,113.00	\$ 2,053.00	\$ 2,143.00	\$ 2,156.00	\$ 2,243.00	\$ 2,283.00	\$ 2,304.00	\$ 2,298.00	\$ 2,233.00	\$ 2,175.00	\$ 2,216.00	\$ 2,191.00	\$ 2,200.67	
age Days on Market 2013	41	33	36	31	25	23	25	27	35	35	45	50	33.83	
e Rental Units	400	400	404	505	704	000	040	005		574	500	1142	1142	
Rented 2013	433	429	494	595	761	826	916	905	660	574	532	428	629	
						T.	1			T.			Average2013	CIRCLE
age Monthly Rent			\$ 2,110.00										\$ 2,152.25	PROPERTY MANAGEMENT
age Days on Market 2013 e Rental Units	49 967	45 1025	46 817	35 857									43.75 917	www.circlepm.com
Rented 2014	457	475	589	647									542	宜
	-						1			I				700 040 074
→ Average M	lo Rent 2014	_	- Average Mo	Rent 2013		II .	-	Units Rented	2013 — Uı	nits Rented 2	014 — Acti	ve Units 2014	1	703-349-074
													_	
50.00						1200								9520 B Lee Hwy Fairfax, VA 22031-2303
0.00			+++			-								Fairiax, VA 22031-230.
50.00				$\Box$		1000	-							
00.00						800								
									•					
50.00						600					<u> </u>			
00.00						-						*	_	
60.00						400							•	
00.00														
						200								
50.00						200								
50.00	ab April M		Life Average	Sant Ott	New Page	200	5.1	Mari			A			
50.00	ch April M	ay June	July August	Sept Oct	Nov Dec		Jan Feb	March April	May Ju	ine July	August Sept	Oct Nov	v Dec	
50.00	ch April M	ay June	July August	Sept Oct	Nov Dec		Jan Feb	March April	May Ju	ine July	August Sept	Oct Nov	v Dec	
Jan Feb Marc							Jan Feb	March April	May Ju	•		Oct Nov	Dec	
Jan Feb Marc			July August  2013 ■ Averaç				Jan Feb	March April	May Ju	ine July		Oct Nov	Dec	
Jan Feb Marc							Jan Feb	March April	May Ju	•		Oct Nov	Dec	
Jan Feb Marc							Jan Feb	1200		•		Oct Nov	Dec	
Jan Feb Mard							50	1200		•		Oct Nov	Dec	
Jan Feb Mard	Average Da						50	1200		•		Oct Nov	Dec	
Jan Feb Mard	Average Da						50	1200	5	•		Oct Nov	Dec	
Jan Feb Marc	Average Da						50	1200	5	•		Oct Nov	Dec	
Jan Feb Mard	Average Da			je Days On Ma			50	1200	5	•		Oct Nov	Dec	
Jan Feb Marc	□ Average Da			je Days On Ma	arket 2014		50	1200	5	•		Oct Nov	Dec	
Jan Feb Mard	Average Da	ays On Market	2013 Averag	ge Days On Ma	arket 2014		50	1200	5	•		Oct Nov	Dec	
Jan Feb Mard	Average Da	ays On Market	2013 Averaç	je Days On Ma	arket 2014		50	1200	5	•		Oct Nov	Dec	
Jan Feb Mard	Average Da	ays On Market	2013 Averaç	ge Days On Ma	arket 2014		50	1200	5	•		Oct Nov	Dec	
Jan Feb Mard	Average Da	ays On Market	2013 Averaç	ge Days On Ma	arket 2014		50	1200	5	•		Oct Nov	Dec	
Jan Feb Mard	Average Da	ays On Market	2013 Averaç	ge Days On Ma	arket 2014		50	1200 967 102	5	•		Oct Nov	Dec	
Jan Feb Mard	Average Da	ays On Market	2013 Averaç	ge Days On Ma	arket 2014		50	1200 967 102	5	•		Oct Nov	Dec	
49 45 46 36	Average Da	ays On Market	2013 Averaç	ge Days On Ma	arket 2014		50	1200 967 102	5	•		Oct Nov	Dec	

Jan Feb March April May June July August Sept Oct Nov Dec

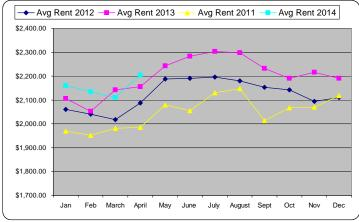


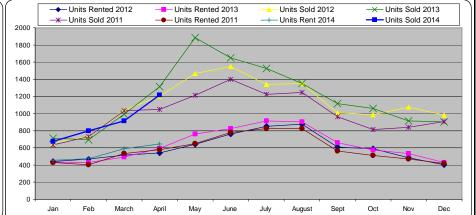


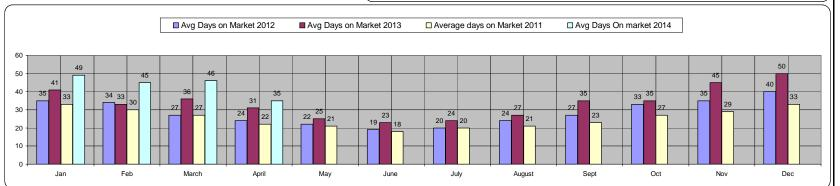


## 2011 - 2014 Comparison Rental Statistics for Fairfax County Virginia. Properties with less than 5000 square feet.

Month	Jan	Feb	March	April	May	June	July	August	Sept	Oct	Nov	Dec	Average
Average Monthly Rent 2011	\$ 1,970.00	\$ 1,952.00	\$ 1,982.00	\$ 1,986.00	\$ 2,079.00	\$ 2,056.00	\$ 2,130.00	\$ 2,148.00	\$ 2,014.00	\$ 2,068.00	\$ 2,070.00	\$ 2,118.00	\$ 2,047.75
Average Days on Market 2011	33	30	27	22	21	18	20	21	23	27	29	33	25
Units Rented 2011	428	403	535	578	650	779	826	823	562	512	469	419	582
Units Sold	636	730	1034	1047	1212	1399	1224	1245	963	815	841	907	1004
Average Monthly Rent 2012	\$ 2,061.00	\$ 2,040.00	\$ 2,018.00	\$ 2,087.00	\$ 2,188.00	\$ 2,191.00	\$ 2,196.00	\$ 2,180.00	\$ 2,153.00	\$ 2,143.00	\$ 2,094.00	\$ 2,110.00	\$ 2,121.75
Average Days on Market 2012	35	34	27	24	22	19	20	24	27	33	35	40	28
Units Rented 2012	439	470	515	541	641	763	849	876	609	589	486	403	598
Units Sold 2012	655	736	1041	1202	1468	1547	1338	1349	1007	986	1074	981	1115
Average Monthly Rent 2013	\$ 2,106.00	\$ 2,053.00	\$ 2,143.00	\$ 2,156.00	\$ 2,243.00	\$ 2,283.00	\$ 2,304.00	\$ 2,298.00	\$ 2,233.00	\$ 2,191.00	\$ 2,216.00	\$ 2,191.00	\$ 2,201.42
Average Days on Market 2013	41	33	36	31	25	23	24	27	35	35	45	50	34
Units Rented 2013	433	429	494	595	761	826	916	903	660	574	532	428	629
Units Sold 2013	712	694	993	1312	1883	1648	1526	1349	1115	1061	915	904	1176
Average Monthly Rent 2014	\$ 2,160.00	\$ 2,135.00	\$ 2,110.00	\$ 2,204.00									\$ 2,152.25
Average Days on Market 2014	49	45	46	35									44
Units Rented 2014	457	475	589	647									542
Units Sold 2014	675	800	915	1215									901









PROPERTY MANAGEMENT www.circlepm.com 

703-349-0744

www.circlepm.com

9520 Lee Hwy Fairfax, VA 22031 Fax: 703-349-7822 E-mail: eric.g@circlepm.com www.circlepm.com

